

Data sheet

Solenoid coils



Danfoss solenoid valves and coils are usually ordered separately to allow maximum flexibility, enabling you to select a valve and coil combination to best suit your needs.

The Danfoss coil program consists of both the easy-to-handle Clip-On system and traditional coils with threaded fastener.

Danfoss offer a wide range of application specific coils for e.g. steam or hazardous areas. The coils are available with approvals such as EN60730-1, EEx/ATEX and UL.

Features

- Encapsulated coils with long operating life, even under extreme conditions
- Standard coils for AC or DC
- Standard coils from 12 V to 400 V, 50, 60 or 50/60 Hz
- Coils can be fitted without use of tools
- Coils can only be removed with use of tools
- Standard coils available with:
 - Cable plugs
 - Industrial plugs
 - Terminal box
 - 3 core cable
 - Junction boxConduit hub



Coil identification


Technical data is printed directly on the coil:

- 1 Country of origin
- 2 Coil type 3 Spare part no. (code no.)
- 4 Ambient temperature

 $(-40T40 \, ^{\circ}\text{C} = \text{Ambient temperature range: } -40 \, ^{\circ}\text{C} \text{ to } 40 \, ^{\circ}\text{C})$

- (5) Supply voltage [V]
- 6 Frequency [Hz]
- 7 Power consumption [W]

- 8 Power consumption [VA]
 9 CE marking
 10 UL recognized coil
 11 Raw coil number (F4501=Raw coil number 018F4501)
- (12) Point of contact





BA, High performance coils



- Cable plug enclosure:
 - IP00 version with DIN 43650 A spade connectors
 - IP20 version with protective cap
 - IP65 version with cable plug
- Nut and snap fastener included
- In accordance with:
 - RoHS Directive 2011/65/EU
 - Low Voltage Directive 2014/35/EU
 - EN60730-1
 - EN60730-2-8

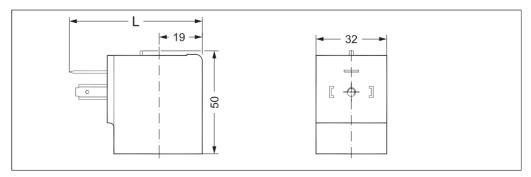
		Supply			Power cor	sumption	
Туре	Tambient [°C]	voltage [V]	Voltage variation	Frequency [Hz]	[W]	[VA]	Code no.
BA024A	-40T40	24	-15%, +10%	50	8.5	17	042N7508
BA048A	-40T40	48	-15%, +10%	50	9.5	18	042N7510
BA115A	-40T40	115	-15%, +10%	50	9.0	18	042N7512
BA230A	-40T40	220 – 230	-15%, +6%	50	12	22	042N7501
BA240A	-40T40	240	-15%, +10%	50	10	20	042N7502
BA400A	-40T40	380 – 400	-15%, +6%	50	12	22	042N7504
BA024B	-40T40	24	-15%, +10%	60	9.5	19	042N7520
BA115B	-40T40	115	-15%, +10%	60	12	23	042N7522
BA220B	-40T40	220	-15%, +10%	60	11	21	042N7523
BA012D	-40T40	12	±10%	DC	14	-	042N7550
BA024D	-40T40	24	±10%	DC	14	-	042N7551

Technical data

Design	In accordance with VDE 0580
Insulation of coil windings Class H according to IEC 85	
Connection	Spade connector in accordance with DIN 43650 form A
Enclosure, IEC 529 IP00 with spade connector, IP20 with protective cap, IP65 with cable plug	
Duty rating	Continuous
Plug type	Cable plug (042N0156)

Dimensions and weight

Туре	L without cable plug [mm]	L with protective cap [mm]	L with cable plug [mm]	Weight [kg]
BA	54	71	79	0.16





BD, High performance coils



- Cable plug enclosure:
 - IP00 version with DIN 43650 A spade connectors
 - IP20 version with protective cap
 - IP65 version with cable plug
- Nut and snap fastener included
- In accordance with:
 - RoHS Directive 2011/65/EU
 - Low Voltage Directive 2014/35/EU
 - EN60730-1
 - EN60730-2-8

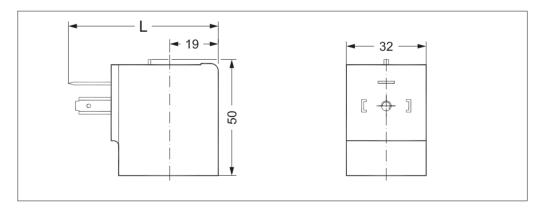
	_	Supply			·		
Туре	Tambient [°C]	voltage [V]	Voltage variation	Frequency [Hz]	[W]	[VA]	Code no.
BD024A	-40T40	24	-15%, +10%	50	15	29	042N7597
BD230A	-40T40	230	-10%, +6%	50	14	28	042N7591

Technical data

Design	In accordance with VDE 0580
Insulation of coil windings	Class H according to IEC 85
Connection	Spade connector in accordance with DIN 43650 form A
Enclosure, IEC 529	IP00 with spade connector, IP20 with protective cap, IP65 with cable plug
Duty rating	Continuous
Plug type	Cable plug (042N0156)

Dimensions and weight

Туре	L without cable plug [mm]	L with protective cap [mm]	L with cable plug [mm]	Weight [kg]
BD	54	71	79	0.16





BB, High performance coils



- Enclosure:
 - IP00 version with DIN 43650 A spade connectors
 - IP20 version with protective cap
 - IP65 version with mounted cable plug
- Used with EV215B, EV225B, and EV245B up to 140 °C low pressure steam and max. ambient temperature 40 °C (see additional information in the respective solenoid valve data sheets)
- In accordance with:
 - RoHS Directive 2011/65/EU
 - Low Voltage Directive 2014/35/EU
 - EN60730-1
 - EN60730-2-8

Steam coils to 160 °C

		Supply			Power cor	sumption	
Туре	Tambient [°C]	voltage [V]	Voltage variation	Frequency [Hz]	[W]	[VA]	Code no.
BB024AS	-40T80	24	-15%, +10%	50	11	19	018F7358
BB115AS	-40T50	115	-15%, +10%	50	11	19	018F7361
BB230AS	-40T80	220 - 230	-15%, +10%	50	11	19	018F7351
BB240AS	-40T80	240	-15%, +10%	50	11	19	018F7352
BB440CS	-40T50	380 - 400	±10%	50	14	24	01057252
BB440C3	-40150	440	±10%	60	15	24	018F7353
BB024BS	-40T80	24	-15%, +10%	60	14	23	018F7365
BB110CS	-40T50	110	±10%	50	15	28	01057260
BBITUCS	-40150	110	±10%	60	13	22	018F7360
DD220CC 40T50	220 - 230	±10%	50	16	31	01057262	
BB230CS	-40T50	220 - 230	±10%	60	13	24	018F7363

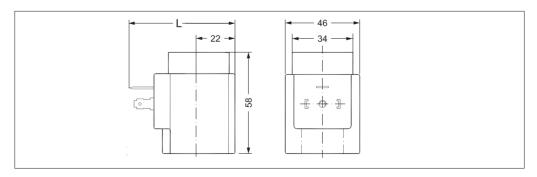
Steam coils to 140 °C

BB012DS	-40T50	12	±10%	DC	13	-	018F7396
BB024DS	-40T50	24	±10%	DC	16	-	018F7397

Technical data

Design	In accordance with VDE 0580
Insulation of coil windings	
Connection	Spade connector in accordance with DIN 43650 form A
Enclosure, IEC 529 IP00 with spade connector, IP20 with protective cap, IP65 with cable plug	
Duty rating	Continuous
Plug type	Cable plug (042N0156)

Туре	L without cable plug [mm]	L with protective cap [mm]	L with cable plug [mm]	Weight [kg]
ВВ	62	77	85	0.24





BE, High performance coils



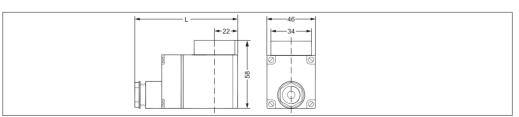
- Enclosure: IP67 for moist environments with terminal box
- In accordance with:
 - RoHS Directive 2011/65/EU
 - Low Voltage Directive 2014/35/EU
 - EN60730-1
 - EN60730-2-8

		Supply			Power cor	sumption	
	Tambient	voltage	Voltage	Frequency	rower cor	Sumption	-
Туре	[°C]	[V]	variation	[Hz]	[W]	[VA]	Code no.
BE024AS	-40T80	24	-15%, +10%	50	12	21	018F6707
BE048AS	-40T80	48	-15%, +10%	50	11	20	018F6709
BE115AS	-40T80	115	-15%, +10%	50	11	19	018F6711
BE230AS	-40T80	220 – 230	-15%, +10%	50	12	22	018F6701
BE240AS	-40T80	240	-15%, +10%	50	11	19	018F6702
BF440CS	40750	380 – 400	±10%	50	14	24	018F6703
BE44UCS	-40T50	440	±10%	60	15	24	01860/03
BE024BS	-40T80	24	-15%, +10%	60	14	25	018F6715
BE115CS	-40T50	100	±10%	50	11	19	01056710
BEITSCS	-40150	115	±10%	60	13	22	018F6710
BE220BS	-40T80	220	-15%, +10%	60	13	23	018F6714
BF110CS	-40T50	110	±10%	50	15	28	018F6730
BELLIOCS	-40T50	110	±10%	60	13	22	01860/30
BE230CS	40750	220 - 230	±10%	50	17	31	01056733
	-40T50	220 - 230	±10%	60	14	24	018F6732
BE012DS	-40T50	12	±10%	DC	15	-	018F6756
BE024DS	-40T50	24	±10%	DC	13	-	018F6757

Technical data

Design	In accordance with VDE 0580
Insulation of coil windings	Class H according to IEC 85
Connection	Terminal box
Enclosure, IEC 529	IP67
Duty rating	Continuous
Plug type	Terminal box

Туре	L with terminal box [mm]	L with 1m cable [mm]	Weight [kg]
BE	94	65	0.30





BF, High performance coils



- Enclosure:
 IP67 for moist environments with molded-in cable
- In accordance with:
 - RoHS Directive 2011/65/EU
 - Low Voltage Directive 2014/35/EU
 - EN60730-1
 - EN60730-2-8

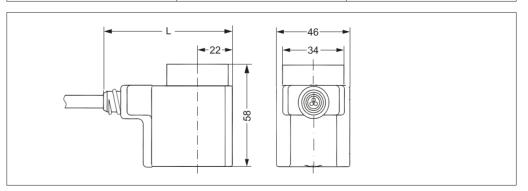
	Supply				Power cor	sumption	
Туре	Tambient [°C]	voltage [V]	Voltage variation	Frequency [Hz]	[W]	[VA]	Code no.
BF230AS	-40T80	220 – 230	-15%, +10%	50	12	22	018F6251
BF240AS	-40T80	240	-15%, +10%	50	11	19	018F6252
DE 400CC	40750	380 - 400	±10%	50	14	24	01056353
BF400CS	-40T50	440	±10%	60	15	24	018F6253
BF024AS	-40T80	24	-15%, +10%	50	12	21	018F6257
BF115BS	-40T80	115	-15%, +10%	60	13	22	018F6260
BF220BS	-40T80	220	-15%, +10%	60	14	23	018F6264
BF024BS	-40T80	24	-15%, +10%	60	14	25	018F6265
DE110CC	40750	110	±10%	50	15	29	01056300
BF110CS	-40T50	110	±10%	60	13	23	018F6280
DESSOCC	40750	220 – 230	±10%	50	16	31	01056303
BF230CS	-40T50	220 - 230	±10%	60	14	24	018F6282

Technical data

Design	In accordance with VDE 0580			
Insulation of coil windings	lass H according to IEC 85			
Connection	I m 3-core flying lead			
Enclosure, IEC 529	IP67			
Duty rating	ontinuous			

Dimensions and weight

Туре	L with 1m cable [mm]	Weight [kg]
BF	67	0.30





BG, High performance coils



- Enclosure: IP67 for moist environments with terminal box
- In accordance with:
 - RoHS Directive 2011/65/EU
 - Low Voltage Directive 2014/35/EU
 - EN60730-1
 - EN60730-2-8

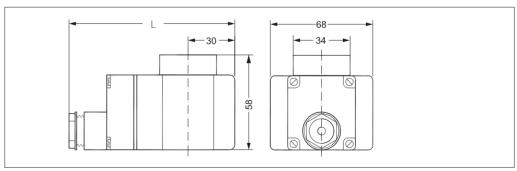
	Supply				Power cor		
Туре	Tambient [°C]	voltage [V]	Voltage variation	Frequency [Hz]	[W]	[VA]	Code no.
BG024AS	-40T80	24	-15%, +10%	50	11	21	018F6807
BG110AS	-40T80	110	-15%, +10%	50	13	25	018F6811
BG230AS	-40T80	220 - 230	-15%, +10%	50	15	28	018F6801
BG240AS	-40T80	240	-15%, +10%	50	13	25	018F6802
BG400AS	-40T80	380 - 400	-15%, +10%	50	15	29	018F6803
BG024BS	-40T80	24	-15%, +10%	60	14	25	018F6815
BG110BS	-40T80	110	-15%, +10%	60	16	29	018F6813
BG220BS	-40T80	220	-15%, +10%	60	16	29	018F6814
BG012DS	-40T50	12	±10%	DC	20	-	018F6856
BG024DS	-40T50	24	±10%	DC	16	-	018F6857

Technical data

Design	In accordance with VDE 0580			
Insulation of coil windings	Class H according to IEC 85			
Connection	Terminal box			
Enclosure, IEC 529	P67			
Duty rating	Continuous			
Plug type	Terminal box			

Dimensions and weight

Туре	L with terminal box [mm]	Weight [kg]
BG	112	0.50





BN, High performance coils Hum-free



- Hum-free
- Enclosure:

IP67 for moist environments with flying lead

- In accordance with:
 - RoHS Directive 2011/65/EU
 - Low Voltage Directive 2014/35/EU
 - EN60730-1
 - EN60730-2-8

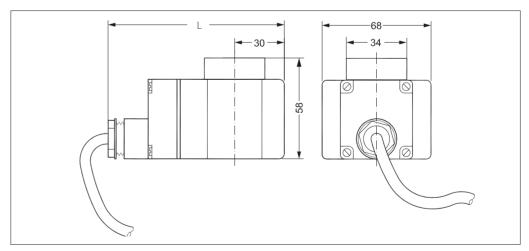
		Supply Power consumption					
Туре	Tambient [°C]	voltage [V]	Voltage variation	Frequency [Hz]	[W]	[VA]	Code no.
BN230CS	-40T50	220 - 230	±10%	50	22	24	01057201
DINZOUCS	-40150	220 - 230	±10%	60	22	24	018F7301

Technical data

Design	In accordance with VDE 0580			
Insulation of coil windings	Class H according to IEC 85			
Connection	1 m 3-core flying lead			
Enclosure, IEC 529	IP67			
Duty rating	Continuous			

Dimensions and weight

Туре	L with 1m cable [mm]	Weight [kg]
BN	112	0.60





BN, High performance coils Center boss



- Enclosure:
 - Center boss for mounting IP65 cable plug in accordance with DIN43650 form A (042N0156)
 - IP67 for moist environments with terminal box
- Used with EV215B, EV225B, and EV245B up to 160 °C low pressure steam and max. ambient temperature 40 °C (see additional information in the respective solenoid valve data sheets)
- In accordance with:
 - RoHS Directive 2011/65/EU
 - Low Voltage Directive 2014/35/EU
 - EN60730-1
 - EN60730-2-8
- Mounted with the solenoid valves EV210B, EV220B, EV215B and EV225B, the assembly is UL recognized

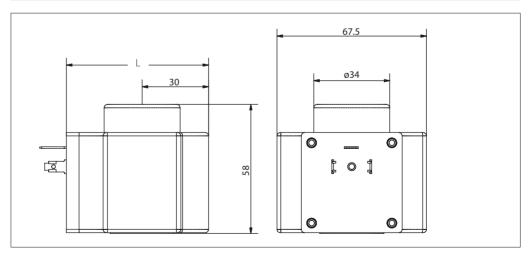
		Supply	_		Power consumption			
Туре	Tambient [°C]	voltage [V]	Voltage variation	Frequency [Hz]	[W]	[VA]	Approval	Code no.
BN024DS	-40T50	24	±10%	DC	20	-	c FL °us	018F6968

Technical data

Design	In accordance with VDE 0580
Insulation of coil windings	Class H according to IEC 85
Connection	Cable plug in accordance with DIN43650 form A or terminal box
Enclosure, IEC 529	IP65, IP67
Duty rating	Continuous

Dimensions and weight

Time	L	Weight
Туре	[mm]	[kg]
BN	64	0.47





BO, High performance coils



- ATEX Zone 1
- Enclosure:

IP67 seal kit for moist environment included

- Approved in accordance with
 - ATEX 2014/34/EU
 - Ex mb IIC T4 Gb
 - ITS 09 ATEX 16835X
- Media temperature: Up to 90 °C

		Supply			Power cor	sumption	
Туре	Tambient [°C]	voltage [V]	Voltage variation	Frequency [Hz]	[W]	[VA]	Code no.
BO024C	-40T60	24	±10%	50 / 60	10	21	018Z6595
BO110C	-40T60	110	±10%	50 / 60	10	21	018Z6593
BO230C	-40T60	230	±10%	50 / 60	10	21	018Z6592
BO240C	-40T60	240	±10%	50 / 60	10	21	018Z6591
BO024D	-40T60	24	±10%	DC	10	-	018Z6596

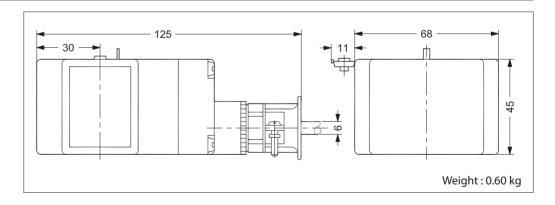
Technical data

Insulation of coil windings	Class H according to IEC 85
Connection	5 m 3 x 0.75 mm ² flexible cord
Enclosure, IEC 529	IP67 including seal kit
Media temperature	-40 °C − +90 °C
Duty rating	Continuous
Humidity	0 – 100%
Pollution degree	3 (EN60730-1)
Impulse withstand voltage	2.5 kV (EN60730-1)

Accessory

Description	Application	Code no.
Seal kit (included as standard)	Wet environment (pollution degree 3)	018Z0090

Dimensions and weight





BJ, High performance coils Junction box



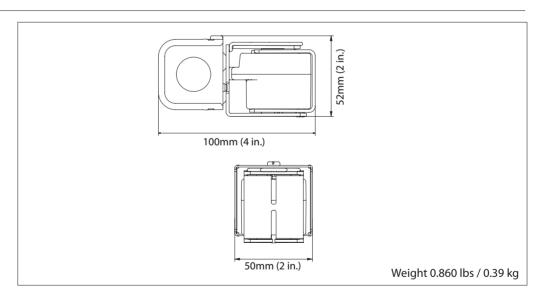
- Enclosure: IP30 / NEMA 2
- For UL listed valves (UL 429 and CSA)
- Ambient temperature: Up to 50 °C / 122 °F
- Media temperature: Up to 185 °C / 364 °F steam

			Supply		Power	Wire I	ength	
Valve type	Coil type	Voltage tolerance	voltage [V]	Frequency [Hz]	consumption [W]	[in.]	[cm]	Code no.
EV220B 6-50	BJ024CS	±10%	24	50 / 60	14	7	18	018F4100
EV210B EV215B	BJ120CS	±10%	110 120	50 / 60 60	16 15	7	18	018F4110
EV225B EV250B	BJ240CS	±10%	208 – 240 230	60 50	14 17	7	18	018F4120

Technical data

Design	In accordance with UL 429
Power consumption, cut in	49 VA
Insulation of coil windings	Class H according to IEC 85
Connection	Junction box
Enclosure, IEC 529	Junction box NEMA 2 ~ IP12-30
Ambient temperature	-40 – 50 °C / -40 – 122 °F

Dimensions and weight



© Danfoss | DCS (rja) | 2016.09 IC.PD.600.1A.02 | 12



BX, High performance coils Conduit hub



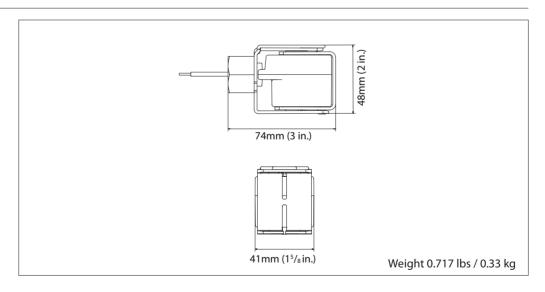
- Enclosure: IP54 / NEMA 4
- For UL listed valves (UL 429 and CSA)
- Ambient temperature: Up to 50 °C / 122 °F
- Media temperature: Up to 185 °C / 364 °F steam

			Supply		Power	Wire I	ength	
Valve type	Coil type	Voltage tolerance	voltage [V]	Frequency [Hz]	consumption [W]	[in.]	[cm]	Code no.
	BX024CS	±10%	24	50 / 60	14	18	46	018F4102
EV220B 6-50	BX024CS	±10%	24	50 / 60	14	71	180	018F4103
	BX024CS	±10%	24	50 / 60	14	98	250	018F4104
EV220B 6-30	BX120CS	±10%	110 120		16 15	18	46	018F4112
EV215B	BX120CS	±10%				36	91	018F4113
EV225B EV250B	BX120CS	±10%				71	180	018F4114
	BX120CS	±10%				98	250	018F4115
	BX240CS	±10%	208 – 240	60	14	18	46	018F4122
	BX240CS	±10%	230	50	17	98	250	018F4123

Technical data

Design	In accordance with UL 429
Power consumption, cut in	49 VA
Insulation of coil windings	Class H according to IEC 85
Connection	Conduit hub
Enclosure, IEC 529	Conduit hub NEMA 4 ~ IP54
Ambient temperature	-40 – 50 °C / -40 – 122 °F

Dimensions and weight





BY, High performance coils



- Enclosure: Up to IP65 / NEMA 4
- For UL recognised valves calves
- In accordance with:
 - RoHS Directive 2011/65/EU
 - Low Voltage Directive 2014/35/EU
 - EN60730-1
 - EN60730-2-8

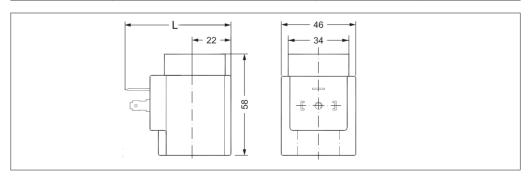
		Supply			Power con	sumption		
Туре	Tambient [°C]	voltage [V]	Voltage variation	Frequency [Hz]	[W]	[VA]	Approval	Code no.
DV024CC	40750	24	±10%	50	14	26	c 71 2 us	01057655
BY024CS	-40T50	24	±10%	60	12	21		018F7655
DV240CC	40750	230	±10%	50	16	32		01057650
BY240CS	-40T50	208 - 240	±10%	60	14	28	c FL us	018F7658
DV120CC	40750	110	±10%	50	14	27	- N	01057663
BY120CS	-40T50	110 – 120	±10%	60	14	27	c FL °us	018F7663

Technical data

Design	In accordance with VDE 0580
Insulation of coil windings	Class H according to IEC 85
Connection	Spade connector in accordance with DIN 43650 form A
Enclosure, IEC 529	Up to IP65 / NEMA 4
Plug type	Cable plug (042N0156)

Dimensions and weight

Type	L without cable plug [mm]	L with protective cap [mm]	L with cable plug [mm]	Weight [kg]
Туре	[mm]	[mm]	[mm]	[Kg]
BY	62	77	85	0.24





BQ, High performance coils



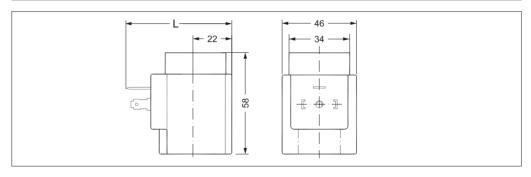
- Enclosure: Up to IP65 / NEMA 4
- Max. media temperature: 185 °C steam
- For UL recognised valves callus
- In accordance with:
 - RoHS Directive 2011/65/EU
 - Low Voltage Directive 2014/35/EU
 - EN60730-1
 - EN60730-2-8

		Supply				Power consumption		
Туре	Tambient [°C]	voltage [V]	Voltage variation	Frequency [Hz]	[W]	[VA]	Approval	Code no.
DO034CC	-40T40	24	-15%, +10%	50	10	17	c FL °us	01054517
BQ024CS	-40140	24	-15%, +10%	60	9.0	16	c 7744 us	018F4517
BQ120BS	-40T40	110/120	-15%, +6%	60	13.5	19	c FL °us	018F4519
BO240CS	-40T40	230	-15%, +6%	50	10	17		018F4511
BQ240C3	-40140	208/240	-6%, +6%	60	9.5	16	c FU °us	018F4511

Technical data

Design	In accordance with VDE 0580	
Insulation of coil windings	Class H according to IEC 85	
Connection	Spade connector in accordance with DIN 43650 form A	
Enclosure, IEC 529	Up to IP65 / NEMA 4	
Plug type	Cable plug (042N0156)	

Туре	L without cable plug [mm]	L with protective cap [mm]	L with cable plug [mm]	Weight [kg]
ВО	62	77	85	0.24





AM coil



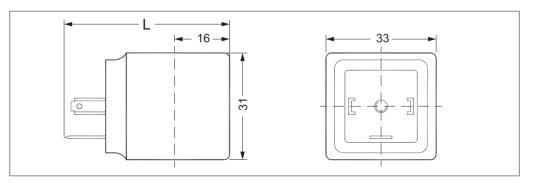
- Cable plug enclosure:
 - IP00 version with DIN 43650 A spade connectors
 - IP20 version with protective cap
 - IP65 version with cable plug
- In accordance with:
 - RoHS Directive 2011/65/EU
 - Low Voltage Directive 2014/35/EU
 - EN60730-1
 - EN60730-2-8

		Supply			Power cor	sumption	
Туре	Tambient [°C]	voltage [V]	Voltage variation	Frequency [Hz]	[W]	[VA]	Code no.
AM024C	-40T50	24	±10%	60	5.5	11	042N0842
AM024C	-40150	24	±10%	50	7.5	14	U42NU842
AM110C	40750	110	±10%	60	5.5	11	04200045
AM110C	-40T50	110	±10%	50	7.5	14	042N0845
AM220C	40750	230	±10%	60	6.5	13	042110040
AM230C	-40T50	230	±10%	50	9.5	18	042N0840
AAA240C	40750	240	±10%	60	5.5	11	0.420100.44
AM240C	-40T50	240	±10%	50	7.5	15	042N0841
AM012D	-40T50	12	±10%	DC	8.5	-	042N0848
AM024D	-40T50	24	±10%	DC	9.0	-	042N0843

Technical data

Design	In accordance with VDE 0580
Power consumption, cut in	22.5 VA AC coils only
Insulation of coil windings	Class H according to IEC 85
Connection	Spade connector in accordance with DIN 43650 form A
Enclosure, IEC 529	IP00 with spade connector, IP65 with cable plug
Duty rating	Continuous
Plug type	Cable plug (042N0156)

Туре	L without cable plug [mm]	L with cable plug [mm]	L with protective cap [mm]	Weight [kg]
AM	48	72	64	0.10





AP, Compact UL recognised coils



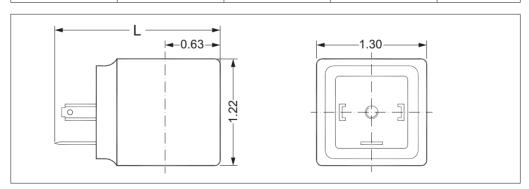
- Cable plug enclosure:
 - IP00 version with DIN 43650 A spade connectors
 - IP20 version with protective cap
 - IP65 version with cable plug
- For UL recognised valves calus
- Ambient temperature: Up to 50 °C / 122 °F
- In accordance with:
 - RoHS Directive 2011/65/EU
 - Low Voltage Directive 2014/35/EU
 - EN60730-1
 - EN60730-2-8

	_	Supply	_		Power cor	sumption		
Туре	Tambient [°C / °F]	voltage [V]	Voltage variation	Frequency [Hz]	[W]	[VA]	Approval	Code no.
A D2 40C	-40T50 /	208 – 240	±10%	60	5.5	11		0.4201.41.01
AP240C	-40T122	230	±10%	50	7.5	15	c FL °us	042N4191
AP120B	-40T50 / -40T122	110 – 120	±10%	60	5.0	11	c FW us	042N4192
AP024B	-40T50 / -40T122	24	±10%	60	5.0	11	c W us	042N4193

Technical data

Design	In accordance with VDE 0580	
Insulation of coil windings	Class H according to IEC 85	
Connection	Spade connector in accordance with DIN 43650 form A	
Enclosure, IEC 529	IP00 with spade connector, IP65 / NEMA 2 with cable plug	
Duty rating	Continuous	
Plug type	Cable plug (042N0156)	

Туре	L without cable plug [in]	L with cable plug [in]	L with protective cap [in]	Weight [kg / lbs]
AP	1.89	2.83	2.52	0.10 / 0.22





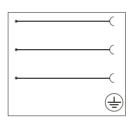
Cable plug



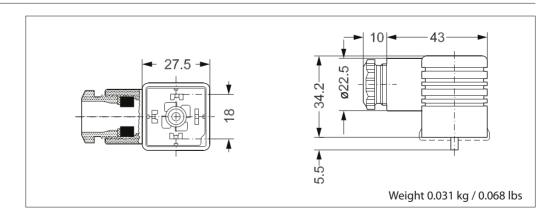
- Enclosure: Up to IP65
- For use with Danfoss coils type AL, AM, AS, AZ, BA, BB, BD, BN (Center boss), BQ, and BY
- AC / DC all voltages up to 250 V
- Approved in accordance with:
 - c**SU**°us
 - CSA
 - VDE

Cable plug size	Description	Suitable for coil types	Code no.
DIN 18	Cable plug according to DIN 43650-A PG 11	AL, AM, AS, AZ, BA, BB, BD, BN (Center boss), BQ, BY	042N0156

Technical data



Туре	GDM 2011 J (Grey)	GDM 2011 J (Grey)			
Design	DIN 43650-A				
Cable gland	PG 11				
Poles	2 + PE				
Max. voltage	250 V AC / DC				
Approvals	c SN us CSA, VDE	c Tus CSA, VDE			
Enclosure	IP65 (IEC 60529)				
Max. operating current	16 A				
Contact resistance	< 10m Ω				
Cable diameter	Ø4.5 – 11 mm				
Wire cross section	Max. 1.5 mm ²	Max. 1.5 mm ²			
Ambient temperature	-30 – 90 °C / -22 – 194 °F				
	Contacts: CuSn (Tin plated)				
Materials	Terminal block:	PA 6 GF			
Iviatellais	Profiled gasket:	NBR			
	Housing:	PA 6 GF			





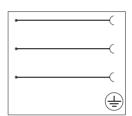
Cable plug



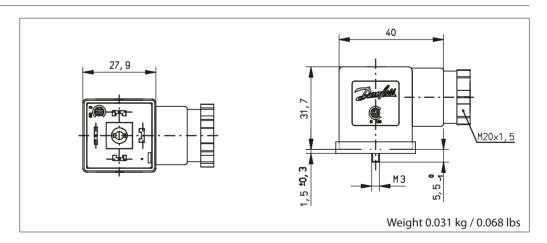
- Enclosure: Up to IP65
- For use with Danfoss coils type AL, AM, AS, AZ, BA, BB, BD, and BY
- AC / DC all voltages up to 250 V
- Approved in accordance with: CSA
- In accordance with:
 - RoHS 2011/65/EU
 - LVD 2014/35/EU

Cable plug size	Description	Suitable for coil types	Code no.
DIN 18	Cable plug with form A	AL, AM, AS, AZ, BA, BB, BD, BY	042N0178

Technical data



Design	EN 175301-803 Form A	EN 175301-803 Form A		
Cable gland	PG 11	PG 11		
Poles	2 + PE			
Max. voltage	250 V AC / DC			
Approvals	CSA			
Enclosure	IP65			
Max. operating current	16 A	16 A		
Contact resistance	< 4m Ω	$<$ 4m Ω		
Cable diameter	Ø6 – 8 / 8 – 10 mm			
Wire cross section	Max. 1.5 mm ²			
Ambient temperature	-25 – 80 °C / -13 – 176 °F			
	Contacts: CuZn, Cu/Sn - plated			
Materials	Terminal block:	PA 6 GF		
iviateriais	Profiled gasket:	NBR		
	Housing:	PA 6 GF		





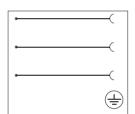
Industrial plug



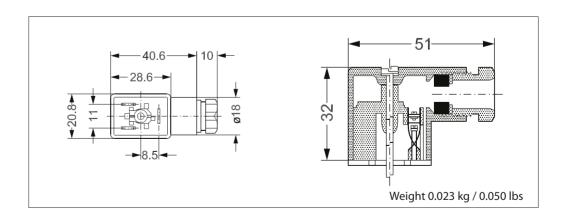
- Enclosure: Up to IP65
- For use with Danfoss coils type AB and AC
- AC / DC all voltages up to 250 V
- Approved in accordance with:
 - c**71**2°us
 - CSA

Industrial plug size	Description	Suitable for coil types	Code no.
DIN 11	Cable plug for 6.3 x 0.8 mm spade connectors	AB, AC	042N0139

Technical data



Туре	GM 209 J (Black)		
Design	DIN 43650-B		
Cable gland	PG 9		
Poles	2 + PE		
Max. voltage	250 V AC / DC		
Approvals	c Fl us CSA		
Enclosure	IP65 (IEC 60529)		
Max. operating current	16 A		
Contact resistance	$<$ 10m Ω		
Cable diameter	Ø4.5 – 7 mm		
Wire cross section	Max. 1.5 mm ²		
Ambient temperature	-30 – 90 °C / -22 – 194 °F		
	Contacts: CuSn (Tin plated)		
Materials	Terminal block:	PA 6 GF	
	Flat gasket:	NBR	
	Housing:	PA 6 GF	





Cable plug (LED + Varistor)

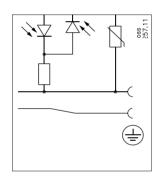


- Enclosure: Up to IP65
- For use with Danfoss coils type AM, AK, AL, AS, AZ, BA, BD, BB, and BY
- 24 V AC / DC and 230 V AC version
- DIN 18
- Approved in accordance with: CSA
- In accordance with:
 - RoHS 2011/65/EU
 - LVD 2014/35/EU

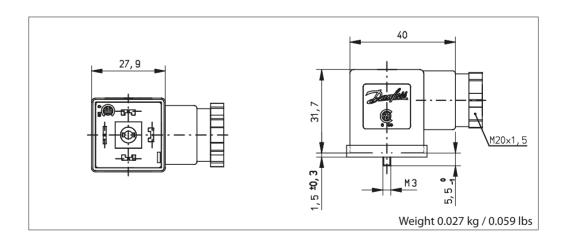
Cable	Vol	tage	Voltage		LED	Built-in VDR ¹)	
plug size	[V AC]	[V DC]	variation	Suitable for coil types	colour	resistor	Code no.
DIN 18	24	24	±10%	AM, AL, AS, AZ, BA, BB, BD, BY	Red	Yes	042N0263
DIN 18	230	-	±10%	AM, AL, AS, AZ, BA, BB, BD, BY	Red	Yes	042N0265

¹⁾ Protects against voltage peaks

Technical data



Design	EN 175301-803 A		
Power consumption	Max. 5 mA		
Approval	CSA		
Enclosure	IP65 (IEC 60529)		
Max. operating current	1.5 A clamping contact		
Contact resistance	\leq 4m Ω		
Protection against wrong polarity	Yes		
Cable diameter	6 – 8 mm and 8 – 10 mm		
Wire cross section	Max. 1.5 mm ²		
Ambient temperature	-25 - 60 °C / -13 - 140 °F		
	Contacts:	CuZn, Cu/Sn-plated	
	Terminal block:	PA6 + 30% FG, black	
Materials	Flat gasket:	NBR LABS-free	
	Housing: PA6		
	Wire holder:	PA6.6 + 50% FG P7,5 black	





Industrial plug (LED + Varistor)

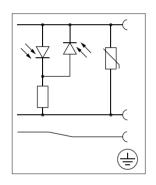


- Enclosure: Up to IP65
- For use with Danfoss coils type AB and AC
- 24 V AC
- Approved in accordance with: CSA
- In accordance with:
 - RoHS 2011/65/EU
 - LVD 2014/35/EU

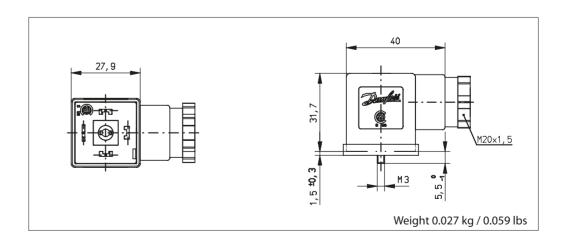
Industrial	Volt	tage	Suitable for	Built-in VDR ¹)		
plug size	[V AC]	[V DC]	coil types	LED colour	resistor	Code no.
DIN 11	24	24	AB, AC	Red	Yes	042N0267

¹⁾ Protects against voltage peaks

Technical data



Design	Industrial form			
Supply voltage variation	±10%			
Power consumption	Max. 5 mA	Max. 5 mA		
Approval	CSA			
Enclosure	IP65 (IEC 60529)			
Max. operating current	1.5 A clamping contact			
Contact resistance	\leq 4m Ω			
Protection against wrong polarity	Yes			
Cable diameter	5 – 6 mm and 6 – 9 mm			
Wire cross section	Max. 1 mm ²			
Ambient temperature	-25 - 60 °C / -13 - 140 °F			
	Contacts:	CuZn, Cu/Sn-plated		
	Terminal block:	PA6 + 30% FG, black		
Materials	Flat gasket:	NBR LABS-fre		
	Housing:	PA6		
	Wire holder:	PA6.6 + 50% FG P7,5 black		



ENGINEERING TOMORROW



Universal electronic multi-timer Type ET 20 M



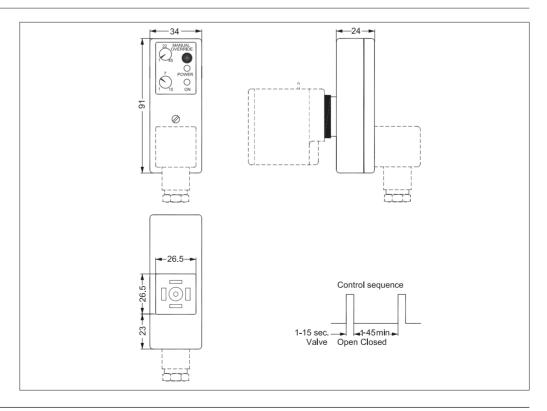
- Outside adjustments
- Light weight and small size
- External adjustable timing from 1 minute to 45 minutes with 1 to 15 seconds drain open
- One solid state timer fits all coil voltages from 24-240 V AC
- Light diodes for indication
- All in one unit
- Manual override (test button).

Туре	Voltage [V]	Suitable for coil types	Code no.
BA024A	24 – 240	AL, AM, AS, AZ, BA, BD, BB	042N0185

Technical data

Туре	ET 20 M
Voltage	24 – 240 V AC / 50 – 60 Hz
Power rating	Max. 20 W
Enclosure	IP00, IP65 with cable plug
Electrical connection	DIN connector (DIN 43650-A)
Ambient operating temperature range	-10 − 50 °C
Function	Start with pulse
Interval timer	0 – 45 min.
"On" timer	0 – 15 sec.

Dimensions and weight



Danfoss can accept no responsibility for possible errors in catalogues, brochures and other printed material. Danfoss reserves the right to alter its products without notice. This also applies to products already on order provided that such alterations can be made without subsequential changes being necessary in specifications already agreed.

All trademarks in this material are property of the respective companies. Danfoss and the Danfoss logotype are trademarks of Danfoss A/S. All rights reserved.