

## **Data sheet**

# Micro plate heat exchanger (MPHE): XB 52

#### Description



Micro Plate Heat Exchangers - a revolutionary technology from Danfoss.
Characterized by their unique plate pattern, MPHEs enable heat to be transferred more efficient than any previous model of heat

#### **Benefits:**

- · Energy and cost savings
- Better heat transfer
- Lower pressure loss
- More flexible design
- Longer life time

#### more on:

districtenergy.danfoss.com (MPHE)

XB 52 is copper brazed heat exchanger, designed and configured for District Heating, District Cooling and other Heating applications. Heat exchanger XB 52 will be available in plate corrugation M. It will be available in 1-pass (with 4 connections) and 2-pass version (with 6 connections). Heat exchangers can be dimensioned in Danfoss calculation software "Hexact" which can be downloaded from hexact.danfoss.com.

#### Approval:

Pressure Equipment Directive (PED) 97/23/EC.

#### **Ordering**

#### 1-pass heat exchanger XB 52

exchangers.

Picture	No. of plates,	Connection	XB 52M-1
Picture	n	Connection	Code No.
	20		004H4520
	26		004H4521
	30		004H4522
	36		004H4523
	40		004H4524
	50	Ext. Thread G 2"	004H4525
	60		004H4526
	70		004H4527
	80		004H4528
	90		004H4529
	100		004H4530
	110		004H4531
	120		004H4532
	130		004H4533
	140		004H4534

# 2-pass heat exchanger **XB 52**

Picture	No. of	Connection	XB 52M-2
Picture	plates, n	Connection	Code No.
	20/20		004H4540
	26/26		004H4541
	30/30		004H4542
	36/36		004H4543
	40/40		004H4544
	46/46	Ext. Thread G 2"	004H4545
	50/50		004H4546
	56/56		004H4547
	60/60		004H4548
	66/66		004H4549
	70/70		004H4550

## Accessories-Tailpieces

Picture		Description	Connection	Code No.1)
		G 2"/ 28mm	004B2910	
	1 1 ( 11 16 ) 1 11	Solder tailpieces	G 2"/ 35mm	004B2911
		tunpieces	G 2"/ 42mm	004B2912
			G 2" / DN32	004B2907
	Weld-on tailpieces	G 2" / DN40	004B2908	
	C C tampicees	G 2" / DN50	004B2909	

One set contains 2 tailpieces with union nuts and gaskets

## Accessories-Bracket

004H4518

DEN-SMT/SI VD.JQ.E1.02 © Danfoss 03/2015



#### **Data sheet**

## Micro plate heat exchanger XB 52

#### **Ordering** (continued)

#### Insulation for 1-pass XB 52M-1

PU (Polyurethane) insulation

No. of plates	Type coverage (plate number)
20	
26	
30	
36	00484004
40	- 004B1924
50	
60	
70	
80	
90	004B1935
100	
110	
120	00481050
130	004B1950
140	

#### Insulation for 2-pass XB 52M-1

PU (Polyurethane) insulation

<b>Type coverage</b> (plate number)	No. of plates
	20/20
004B1924	26/26
00481924	30/30
	36/36
	40/40
004B1935	46/46
	50/50
	56/56
00481050	60/60
004B1950	66/66
	70/70

#### **Technical data**

Туре		XB 52M	
Max. working pressure	bar	25	
Min. / Max. temperature	°C	-10 / 180	
Flow medium		DH: Circulation water / glycolic water up to 50% transfer media. DC: ethylene-, propylene-glycolic water, ethanol-water solutions and other suitable heat transfer media. (Please contact your Danfoss representative).	
Volume/channel	Ltr	0,158	
Connection type	·	Cylindrical external thread acc. to DIN ISO 228/1	
Connection size		G 2"	
W. t. L.		1-pass: 7,39+0,27 × n	
Weight	kg	2-pass: 8,11+0,27 × n	
Materials			
Plate		Stainless steel, EN 1.4404 (AISI 316L)	
Brazing		Copper	

#### Insulation

Туре			PU (Polyurethane)
Heatconductivity,	λ	W/mK	0,035
M	Permanent	0,0	130
Max temperature	Short term peak	, ,	150
Wall thickness		mm	20

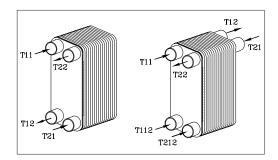
#### Design and function

T11 - Primary side inT12 - Primary side out

T112 - Primary side second inlet (2-pass)

**T21** - Secondary side in **T22** - Secondary side out

T212 - Secondary side second inlet (2- pass)



Danfoss 2 pass heat exchangers are made with 6 connections, as they are primarily used to heat

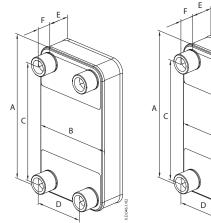
There is one additional connection to allow circulation of hot water and one connection to connect and extract heat from return water from heating heat exchanger.

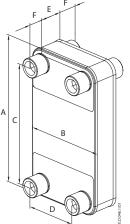
Connections T112 and T212 can be blocked if they are not used.

**VD.JQ.E1.02** © Danfoss 03/2015 DEN-SMT/SI



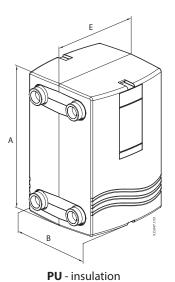
## Dimensions 1)





Туре	Connection G 2" 1)
Α	466
В	256
С	379
D	170
F	50

Туре	E (mm)	
М	n × 1,75 + 17,6 (+0,5/-3%)	



## **Insulation for 1-pass**

<b>Type coverage</b> (plate number)	Code No.
20	
26	
30	004B1924
36	<b>A</b> =512
40	<b>B</b> =320
50	<b>E</b> =197
60	
70	
80	004B1935
90	<b>A</b> =512 <b>B</b> =320
100	<b>E</b> =257
110	004B1950
120	<b>A</b> =512
130	<b>B</b> =320
140	<b>E</b> =337

# **Insulation for 2-pass**

<b>Type coverage</b> (plate number)	Code No.
20/20	004B1924
26/26	<b>A</b> =512
30/30	<b>B</b> =320
36/36	<b>E</b> =197
40/40	004B1935
46/46	<b>A</b> =512 <b>B</b> =320
50/50	<b>E</b> =257
56/56	004B1950
60/60	<b>A</b> =512
66/66	<b>B</b> =320 <b>E</b> =337
70/70	E=33/

#### **Tailpieces**

Picture	Description	Connection	Code No.	a	b	SW 1)
				mm		
b   a	Solder tailpieces	G 2"/ 28mm	004B2910	32	45	65
		G 2"/ 35mm	004B2911	39	45	65
		G 2"/ 42mm	004B2912	51	45	65
b     a	Weld-on tailpieces	G 2" / DN32	004B2907	42,4	45	65
		G 2" / DN40	004B2908	48,5	45	65
		G 2" / DN50	004B2909	58	43	65

Union nut, width across flats

**VD.JQ.E1.02** © Danfoss 03/2015 DEN-SMT/SI

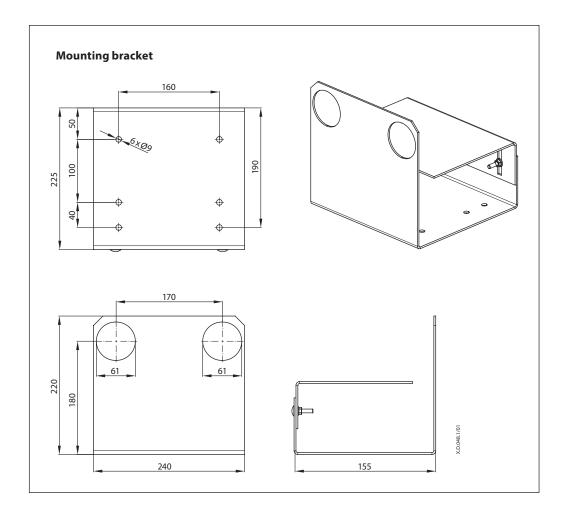
n = number of plates
" Cylindrical external thread acc.
to DIN ISO 228/1

<sup>1)</sup> Dimensions can be as well extract from Danfoss calculation software "Hexact" which can be downloaded from hexact. danfoss.com.

#### **Data sheet**

## Micro plate heat exchanger XB 52

#### **Dimensions** (continuous)



Danfoss can accept no responsibility for possible errors in catalogues, brochures and other printed material. Danfoss reserves the right to alter its products without notice. This also applies to products already on order provided that such alterations can be made without subsequential changes being necessary in specifications already agreed.

All trademarks in this material are property of the respective companies. Danfoss and the Danfoss logotype are trademarks of Danfoss A/S. All rights reserved.

4 **VD.JQ.E1.02** Produced by Danfoss A/5 © 03/2015